markus'academy



Debt-Inflation Channel: German Hyperinflation 1919-23

MIT


Emil Verner with Sergio Correia, Stephan Luck, Tom Zimmermann & M

23. March 2023



Hyperinflations are the laboratory of monetary economics

- Sargent (1983)
 "The Ends of Four Big Inflations"
 - Fiscal-monetary interaction
 - Political credibility is key to stop (1923)
 - Rational Expectation
- Dornbusch (1985)
 - FX focus





Poll

- 1. Did people anticipate (hyper)inflation in Germany 1919-23?
 - a. No, they were surprised every time inflation increased.
 - b. Partly. Not at first but people learned.
 - c. Yes. Inflation widely anticipated from the beginning.
- 2. What is the main **fundamental cause** of inflation?
 - a. High money growth

b. Fiscal deficit

c. Fiscal deficits

- d. Exchange rate depreciation
- e. Other shocks (e.g., war)
- 3. What are the main **expansionary channels** of inflation?
 - a. Real wage declines

- b. Redistribution to debtors
- 4. What are the main **contractionary channels** of inflation?
 - a. Resource misallocation/price dispersion
 - b. Financial instability/credit crunch
 - c. Increased uncertainty

- d. Other
- 5. What is the best asset to **hedge** against high inflation?
 - a. Stocks b. Bonds c. Commodities d. Real Estate



The Debt-Inflation Channel of the German Hyperinflation

Markus Brunnermeier (Princeton)
Sergio Correia (Fed Board)
Stephan Luck (NY Fed)
Emil Verner (MIT Sloan)
Tom Zimmermann (Uni. Cologne)

Markus' Academy - Princeton University

March 23, 2023

The views expressed here do not necessarily represent those of the Federal Reserve Bank of New York or the Federal Reserve Board.

Motivation

- How does inflation transmit to the real economy?
- What is the role of a **debt-inflation channel** through firm financing frictions?
 - Inflation \rightarrow wealth redistribution to net nominal debtors
 - ightarrow real effects by relaxing financing constraints Keynes (1923), Fisher (1933)
- How important is this financial channel relative to the New Keynesian channel through price/wage rigidity?
- This paper: Use the German inflation of 1919-1923 to study how a "big" inflation transmits to the real economy through the debt-inflation channel

The German Inflation, 1919-1923

"Hyperinflations are the laboratory of monetary economics." – Dornbusch (1985)

- Canonical event in monetary history
 - Depreciation: 4.2 marks/dollar → 4.2 trillion/dollar
 - Studied by generations to understand the fundamental causes of inflation + macroeconomic and distributional effects

```
Keynes (1923), Graham (1930), Bresciani-Turroni (1937), Cagan (1956), Sargent (1982), Kindleberger (1985), Dornbusch and Fischer (1986), Feldman (1993) . . .
```

- Features of the empirical setting:
 - 1. Inflation was unanticipated
 - 2. Massive inflation puts debt-inflation channel into sharp relief
 - 3. Newly digitized micro data \rightarrow disentangle mechanisms

Key Findings

- 1. Debt-inflation channel: aggregate evidence
 - Inflation led to a large fall in leverage (50%) and interest expense share (60%)
 - Large decline in bankruptcies (70%)

Key Findings

- 1. Debt-inflation channel: aggregate evidence
 - Inflation led to a large fall in leverage (50%) and interest expense share (60%)
 - Large decline in bankruptcies (70%)
- 2. Debt-inflation channel: firm-level evidence
 - Redistribution: High-leverage firms see relative increase in book and market equity values, along with fall in interest expenses
 - Real effects: High leverage firms boost employment

Key Findings

- 1. Debt-inflation channel: aggregate evidence
 - Inflation led to a large fall in leverage (50%) and interest expense share (60%)
 - Large decline in bankruptcies (70%)
- 2. Debt-inflation channel: firm-level evidence
 - Redistribution: High-leverage firms see relative increase in book and market equity values, along with fall in interest expenses
 - Real effects: High leverage firms boost employment
- 3. Nominal rigidities channel
 - Frequency of wage and price adjustment increasing with inflation
 - Debt-inflation channel is active even with flexible prices

Conceptual Framework

Conceptual Framework

- How does inflation from money-financed spending transmit to real activity?
 - Model with nominal debt, default, firm financing constraint, and wage rigidity (menu cost)

Conceptual Framework

- How does inflation from money-financed spending transmit to real activity?
 - Model with nominal debt, default, firm financing constraint, and wage rigidity (menu cost)
- 1. Unexpected inflation \rightarrow decline in bankruptcies
- 2. **Debt-inflation channel**: Relaxing financing constraint \rightarrow increase in output
 - Especially for firms with long-term debt (Kiyotaki and Moore 1997, Cordoba and Ripoll 2004, Gomes, Jermann, and Schmid 2016)
- 3. Nominal rigidity channel:
 - Low inflation: boosts output by reducing real wage
 - High inflation: wages become flexible, and inflation only has real effects through the financial channel

Historical Background

Background on Weimar Germany's Inflation

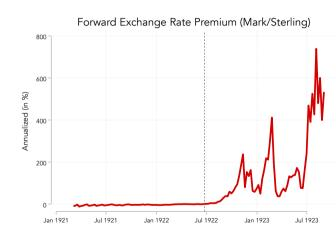
- Roots of inflation: WWI
 - Gold standard abandoned in August 1914
 - Deficit financed war spending
- Two phases of the post-war inflation (1919-1923):
 - 1. High inflation: WWI Armistice to June 1922
 - 2. Hyperinflation: July 1922 to November 1923

Background on Weimar Germany's Inflation

- Roots of inflation: WWI
 - Gold standard abandoned in August 1914
 - Deficit financed war spending
- Two phases of the post-war inflation (1919-1923):
 - 1. High inflation: WWI Armistice to June 1922
 - 2. Hyperinflation: July 1922 to November 1923
- Key factors:
 - <u>Fiscal</u>: Reparations, large deficits; "Tanzi effect"
 - Political economy: Lack of political will to raise taxes and cut spending
 - Monetary: Reichsbank accommodated spending by discounting government securities
 - Balance of payments: FX depreciation fueled inflation (departure from PPP)

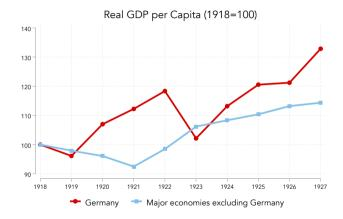
Inflation Expectations

- Average inflation during 1870-1914: 0.7%
- Before June 1922: Expectations of mark appreciation (Kindleberger 1985)
 - Speculation on the mark Keynes quote
 - Bank credit available
- After June 1922: Expectations of mark depreciation
 - Flight from the mark
 - Credit supply dries up



Booming Economy until the End of 1922

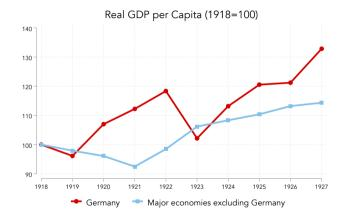
- Strong growth and low unemployment until the end of 1922
 - Germany avoids 1920-21 "Depression"
- Contraction in 1923: Ruhr crisis, hyperinflation, and stabilization



Booming Economy until the End of 1922

- Strong growth and low unemployment until the end of 1922
 - Germany avoids 1920-21 "Depression"

 Contraction in 1923: Ruhr crisis, hyperinflation, and stabilization



"That business in Germany was booming during most of the inflation period is a universally admitted fact."

Data

Newly Digitized Firm-Level Data

- Saling's Boersenjahrbuch:
 - Balance sheets + income statements
 - \approx 700 firms per year
 - Bond data
- Challenge: Inflation distorts accounting, especially in 1923
- Solutions:
 - Revalued "goldmark" balance sheets (legally required by January 1, 1924)
 - Employment (\approx 300 firms)
 - Stock prices from Berliner Börsen Zeitung

Siemens & Halske Aktiengesellschaft.

Sitz in Berlin, Schönebergerstr. 1-4.

Genelma 1918/10: Vortrag 1 262 845, Geschaftsgewinn 14 473 277; zus. 15 756 122 48. — Ab: Handl-Unk. der Zentral-Verwalt, 1809 501, Anleihe-Zinsen 1 350 230, Abschreib. auf Gebaude 518 949, bliell' Reinore. I 1457 441.

Bilonz ult. Juli 1919: Aktieo: Kassa 1427.125. Guth. bei Banken 40.185.254. Staatspap.

24.1914. Sonst. Wertp. 2623.183. Sicherheiten 4769.603, Hyp. 1830.033, Wechsel 11187.15, dauernde Beteilig. 87.065.706. Grundsteke 11240.294. Gebäude 11.068.570, Geratie u. Werkz. J. Werkz.-Masch. J. Betriebs-Masch. Heizungs-u. Beleucht-Anl. I, Rohmaterial 9623913, Pabrikate 49623.242. Unternehm. od. Beteilig. an solchen 2448.988. (Bärgsch. 1098.2013. Pabrikate 49623.242. Unternehm. od. Beteilig. an solchen 2448.988. (Bärgsch. 1098.2013. Chuldner (cinschl. Gewinn von Siemens-Schuckertwerk) 75.528.193.64. — Passico: A.K. 63.000.000, R.F. 13.500.000, Sond.-R.F. 13.500.000, Sond.-R.F. 13.500.000, Sond.-R.F. 13.500.000, J. 495. Anleine v. 1923.000.000, do. (konv.) v. 1900. 74.1550.000, 44.95. Anleine v. 1923.000.000, do. (konv.) v. 1900.74.1550.000, 44.95. Anleine v. 1920.0000, do. (konv.) v. 1900.74.1550.000, 44.95. Anleine v. 1920.0000, do. (konv.) v. 1900.74.1550.000, 44.95. Anleine v. 1920.0000, do. (konv.) v. 1920.0000, do. (konv.) v. 1920.0000, do. (konv.) v. 1920.00

B/S revaluation

2 /S orror

Saling employment validation

Summary statistics

Newly Digitized Stock Prices and Dividends

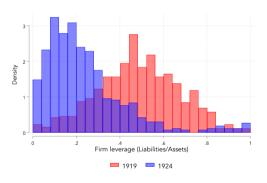
Berliner Börsen Zeitung

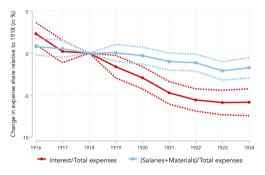
				ten tur i	919, 1920 u.	1921 resp. 1	edeutet, dass d	ie Div	921/2 14en	2, se	fern d	as Cesci	aftsjahr nach	dem 31. XII	21, aber vor	dem 1	VI.	22 endet	c, to a	RAITON. Inderen Pillen för 1918/19, i ittgefunden hat.	919/20 u. 192
1 1 1 1 1 1 1 1 1 1 1 1 1 1 1 1 1 1 1 1	1 1 1 1 1 1 1 1 1 1 1 1 1 1 1 1 1 1 1	8080288/4 1/10 10810 51525000555	1/10 da. do. do. do. do. do. do. 1/10 do. 1/10 do. 1/10 1/10 1/10 1/10 1/10 1/10 1/10 1/1	1000 .4c 1200. 60.4f 1 1000 .4c 1	Bolton. Braude Bolto Westerhe Bolton Westerhe Bolton Westerhe Begelbardt Friedrichshau Germahla i. Lawebrerg. Schöneberg. Schö	- Pr. 815 G stars 815 G star 1 - G star 2 - G star 3 -	SOGG S115G S15G S15G S15G S15G S15G S15G S	16% 5 12 16 5 7 20 12 12 18 6 8 10 12 15 6 23 3 4 0 0 15 20 8 15 15 15 15 15 15 15 15 15 15 15 15 15 1	25 18 28 28 12 15 15 20 16 15 20 10 40 25 5 40 25 25 27 27 27 27 27 27 27 27 27 27 27 27 27	30 22 0 16	3/1 do. 1/7 do. 1/7 l. D. 26 do. 1/7 do. 40. do. 1/7 do. do. 1/7 do. do. do. 1/7 do. do. do. 1/7 do. do. do. 1/7 l. 1/7 do. do. do. 1/4 l. 1/1 do. do. do. 1/4 l. 1/1 do. do. do. 1/4 l. 1/1 do. do. 1/4 l. 1/1 do. do. do. 1/4 l. 1/1 do. do. do. 1/4 l. 1/1 do. do. do. 1/4 l. 1/1 l. 1/	1000 - A 100	Bieleider Bech, Wei Bing-Weyke Biemarchhitte Biemarchhitte Biemarchity of Corstant Boelumer Gursatah Boelumer Gursatah Bieder R. 18-shoah. Bidder A. C. A. d. Bioras Braunkohlen Biersig walde Terrai Bispierde Waltwerk Franck Birkett-Its Braunkohlen do. Jute-Sales	440bs 440bs 1055 bs G 1055 bs G 141 bs 775 bs - G 195 bs G 804 bs 1115 bs G 1050 bs 1210 s G 1200 s	Vortage 1700 to 4 4890 to 4 1800 bs 450 bs 450 bs 1073 bs 0 1414 G 780 bs G 188 bs G 189 bs G 1070 bs 1 1070 bs 1 1160 bs G 1750 bs 4 1070 us G 1050 bs 1 150 bs 1 15	Dr.19 101) 0 6 9 15 15 15 15 15 15 15 15 15 15 15 15 15	Dv.30 9 9 15 25 30 14 20 20 18 25 10 30 24 10 25 10 20 22 15 10 22	Dr. 21 Geschi 36 1/1.1.0.2 (1) 36 1/1.1.0.2 (1) 36 1/1.1.0.2 (1) 36 1/2.1.0.2 (1) 37 1/2 (1) 38 1/2 (1) 38 1/2 (1) 38 1/2 (1) 39 1/2 (1) 30 1	1000 1000 1000 1000 1000 1000 1000 100	Phase, Bristallian, 982-base of Phase o	993 bz 993 bz 505 bz 57 4 bz 880 bz 57 5 G 600 bz 600 bz 1920 bz 706 bz 600 bz 1920 bz 706 bz 1920 bz 1930 bz 706 bz 1930 bz
11:1:0:0:0:0:0:0:0:0:0:0:0:0:0:0:0:0:0:	100 115 100 100 115 100 100 100 100 100 100 100 100 100 100	8 00° 80° 8	do.	1000 .ee 1000 .ee 1000 .ee 1000 .ee 1000 .ee 1000 .ee 1000 .ee 1000 .ee	or Germanis De Commanis De Officiant Germanis De Officiant Germanis De Officiant Germanis De Commanda	auth	750 ba G 1360 et ba G 3260 et ba G 3260 et ba G 450 ba G 500 ba G 515 ba G 500 ba G 500 ba G 500 ba G 500 ba G 705 ba G 617 ba G	7% 200 300 255 100 100 8 300 222 5 12 100 110 122 125 315 125 315 120	18 200 30 312 12 12 15 25 15 30 9 28 0 0 16 16 26 15 15 75 25 25	45° 700 200 112 200 300 255 500 300 e.Dt. 100 33 — 27 20° 36	de, 3/4 1/5 1/16 1/17 1/17 1/17 1/17 de, 1/16 1/17 1/17 de, 1/16 1/17 1/17 de,	1900 -60.6 1000 -6 1000 -6 100	Buderus Biesewerk Busch Ogt. Industria Bissch Vaggodt, V Bissch Waggodt, V Bissch Waggodt, V Bissch Waggodt, V Lopito & Kiele Charistotte Char	. 700 bz . 1198 bz . 1200 bz . 1200 bz . 1200 bz . 1200 bz . 309 bz . 440 bz . 4 40 bz . 4 40 bz . 4 40 bz . 5 40 ct . 5 40 ct . 5 25 bz . 7 25 bz	5-35bz 5-35bz 5-35bz 5-35bz 5-35bz 5-35bz 1197 bs 1197 bs 1197 bs 1197 bs 5-35bz	8 18 47 25 0 10 11 11 10 18 12 12 22 20 10 10 11 11 12 12 12 12 12 12 10 10 10 11 11 12 13 14 15 16 16 16 16 16 16 16 16 16 16	12 18 8 10 25 9 10 20 20 8 12 20 35 19 12 30 22 22 30 22 5 30 12 25 30 25 30 25 30 25 30 25 30 25 30 20 20 20 20 20 20 20 20 20 20 20 20 20	16 1/0 20 1/0 14 1/7/18 0 1/0 30 do	1200.0 1000 1000 1000 1000 1000 1000 100	de legement Plant (1974) de legement Plant (1974) de legement Plant (1974) de legement (1	1005 et bt 716bs 509bz 894bz

Aggregate Evidence on the Debt-Inflation Channel

Fall in Firms' Leverage and Interest Expenses

...But Salaries Remain a Constant Share of Total Expenses



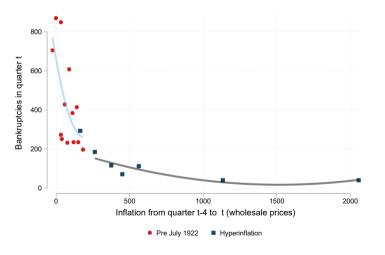


(a) Fall in leverage from 1919 to 1924

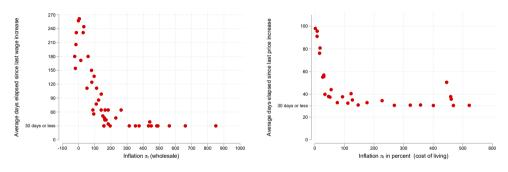
(b) Interest and salaries as share of total expenses

Inflation and Bankruptcies

• Reduction in leverage and interest costs reduced likelihood of financial distress

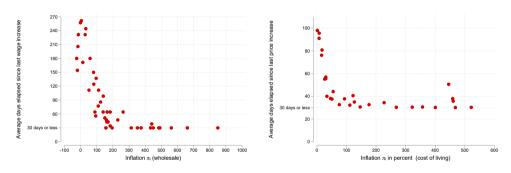


Increasing Frequency of Wage and Price Adjustment



- (a) Declining interval between wage increases
- (b) Declining interval between price increases

Increasing Frequency of Wage and Price Adjustment



- (a) Declining interval between wage increases
- (b) Declining interval between price increases
- Consistent with menu cost models (Alvarez et al 2019)
- Implication: Limited scope for expansionary effect through nominal rigidity channel (Golosov and Lucas 2007)

Underlying wage and price data

Firm-Level Evidence on the Debt-Inflation Channel

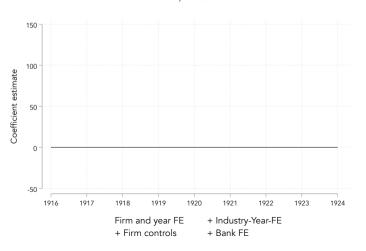
Firm-Level Analysis

- Is the debt-inflation channel present in the cross-section of firms?
 - Does debt-inflation merely redistribute wealth or does it affect real activity?
- Firm-level measures of exposure to the debt-inflation channel, as of 1918-19
 - Liabilities/Assets = $1 \frac{\textit{BookEquity}}{\textit{Assets}}$
 - Debt/Assets
- Advantages of firm-level analysis:
 - Identification: Control for time-varying industry-specific shocks + firm characteristics
 - Quantify extent of redistribution
 - Estimate real effect on employment

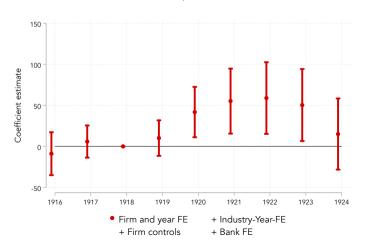
Terciles of Liabilities/Assetsi



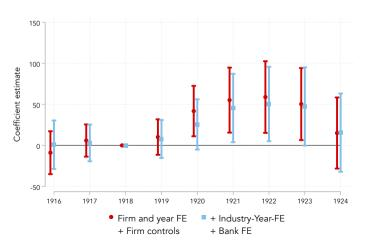
$$ln(\textit{Employment}_{it}) = \alpha_i + \gamma_{st} + \sum_{k \neq 1918} \beta_k \left(\frac{\textit{Liabilities}}{\textit{Assets}}\right)_i \mathbf{1}_{k=t} + \epsilon_{it}$$



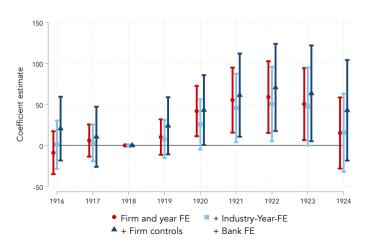
$$ln(\textit{Employment}_{it}) = \alpha_i + \gamma_{st} + \sum_{k \neq 1918} \beta_k \left(\frac{\textit{Liabilities}}{\textit{Assets}}\right)_i \mathbf{1}_{k=t} + \epsilon_{it}$$



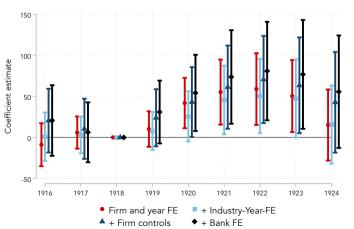
$$ln(\textit{Employment}_{it}) = \alpha_i + \gamma_{st} + \sum_{k \neq 1918} \beta_k \left(\frac{\textit{Liabilities}}{\textit{Assets}}\right)_i \mathbf{1}_{k=t} + \epsilon_{it}$$



$$ln(\textit{Employment}_{it}) = \alpha_i + \gamma_{st} + \sum_{k \neq 1918} \beta_k \left(\frac{\textit{Liabilities}}{\textit{Assets}}\right)_i \mathbf{1}_{k=t} + \epsilon_{it}$$

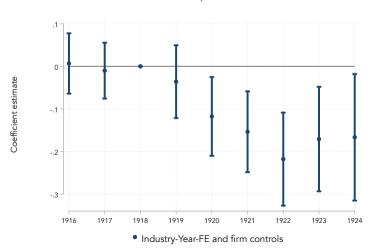


$$ln(\textit{Employment}_{it}) = \alpha_i + \gamma_{st} + \sum_{k \neq 1918} \beta_k \left(\frac{\textit{Liabilities}}{\textit{Assets}}\right)_i \mathbf{1}_{k=t} + \epsilon_{it}$$

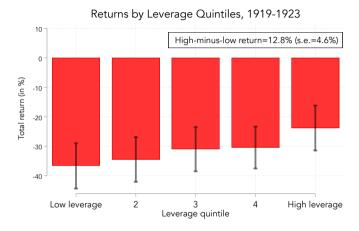


Leverage and Interest Expenses

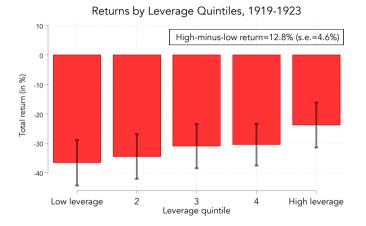
Interest Expense Share_{it} =
$$\alpha_i + \gamma_{st} + \sum_{k \neq 1918} \beta_k \left(\frac{Liabilities}{Assets} \right)_i \mathbf{1}_{k=t} + \epsilon_{it}$$
,



High Leverage Firms Have Higher Stock Returns during the Inflation



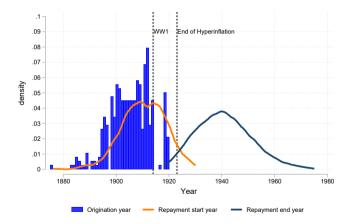
High Leverage Firms Have Higher Stock Returns during the Inflation



 Redistribution from debt to equity holders, in contrast to limited evidence from moderate inflation in 1970s (Summers 1981; French, Ruback, Schwert 1983; Modigliani-Cohn 1984)

Fixed-Rate Long-Term Bond Financing

- 51% of firms have long-term bond financing in 1918-19
- Median repayment end year: 1940



Stronger Effects for Firms with More Long-Term Debt

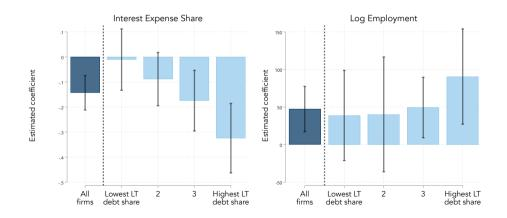
Estimate effect separately by quartile of LT debt share:

$$Y_{it} = \alpha_i^q + \gamma_{st}^q + \beta^q \left(Debt/Assets \right)_{i,1918-19} \times \mathbf{1}_{t \ge 1920} + \epsilon_{it}^q$$

Stronger Effects for Firms with More Long-Term Debt

Estimate effect separately by quartile of LT debt share:

$$Y_{it} = \alpha_i^q + \gamma_{st}^q + \beta^q (Debt/Assets)_{i,1918-19} \times \mathbf{1}_{t \ge 1920} + \epsilon_{it}^q$$



Conclusion

- Aggregate and firm-level evidence of debt-inflation from the German inflation
 - Redistribution toward net debtor firms → real effects
 - Key frictions: long-term nominal debt and financing constraints
- Aggregate effects?
 - PE aggregation: 14% employment increase (75% of total) \rightarrow debt-inflation is expansionary even with flexible prices
 - Reduction in credit supply → next paper
- External validity? Sargent and Robbins
 - Relevant channels may differ during smaller inflations
 - Monetary policy response
 - Structure of debt contracts matters (fixed/floating, long-term/short-term, domestic/FX)

Thank you!